

35Watts Single Output IT-EMC-35S Series



FEATURES:

- No Load power consumption<0.5W</p>
- Universal AC input range
- Miniature size, high power density, high efficiency, long life and high reliability
- Withstand 300VA surge input for 5 sec.
- Output protections: OLP/OPP/SCP
- ➤ Wide operating ambient temp (-20°C~70°C)
- Operating altitude up to 5000M
- All using 105°C long life electrolytic capacitors.
- > 100% full load burn-in test
- > Easy assembling from top side
- PCB soldering side with conformal coating
- Suitable for critical applications
- 3 years warranty



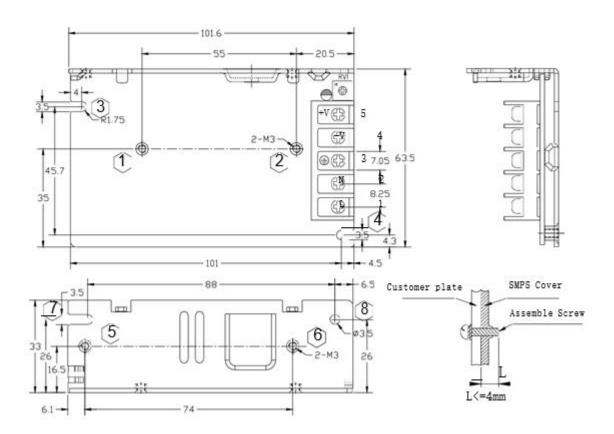


SPECIFICATION

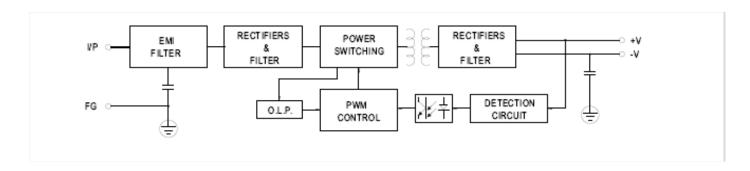
MODEL			IT-EMC-35S-5	IT-EMC-35S-12	IT-EMC-35S-15	IT-EMC-35S-24	IT-EMC-35S-4
ОИТРИТ	DC Output	DC Output		12V	15V	24V	48V
	Rated Current		5V 6A	ЗА	2.4A	1.5A	0.76A
	Current Range		0~6A	0~3A	0~2.4A	0~1.5A	0~0.76A
	Ripple and Noise Note 2	0~70°C	<50mV	<80mV	<120mV	<120mV	<180 mV
		-25~0°C	<80mV	<180mV	<200mV	<200mV	<240mV
	Voltage ADJ. Range		-5%~+10% of rated output voltage				
	Voltage Accuracy		±3.0%	±3.0%	±3.0%	±3.0%	±3.0%
	Line Regulation		±0.5%	±0.5%	±0.5%	±0.5%	±0.5%
	Load Regulation		±1.0%	±1.0%	±1.0%	±1.0%	±1.0%
	Set-up Time		<1S (230Vac input, Full load);				
	Hold up Time		>20mS (230Vac input, Full load); >10mS (120Vac input, Full load)				
	Temperature Coefficient		±0.03%/°C				
	Overshoot and Undershoot		<5.0%				
INPUT	Voltage Range		90Vac~264Vac, 127~370Vdc				
	Frequency Range		47Hz~63Hz				
	Efficiency	115Vac	79%	83%	85%	86%	87%
	(Typical)	230Vac input	80%	84%	86%	87%	88%
	AC Current (max.)		<1A(max)				
	Inrush Current (Typical)		<50A@230Vac Cold start				
	Leakage Current		Input—output:<3.5mA Input—PG:<0.25mA				
PROTECTION	Over Load		105%~150% of rated output current, constant power,auto recovery				
	Over Voltage		105%~150% of rated output voltage, Constant Voltage				
	Short Circuit		Long-term mode, auto recovery				
ENVIRONMENT	Operating amb. Temp. & Hum.		-25°C~70°C; 20%~90%RH No condensing (refer to the derating curve)				
	Storage Temp. & Hum.		-40°C~85°C; 10%~95%RH No condensing				
SAFETY &EMC Note 3	Safety Standards		UL60950-1 2 nd Ed; IEC 60950-1:2005(2 nd Ed); EN60950-1:2006				
	Withstand Voltage		Primary-Secondary: 3.0KVac; ≤10mA. Primary-PG: 1.5KVac; ≤10mA. Secondary-PG: 0.5KVDC; ≤10mA.				
	Isolation Resistance		≥100M ohms				
	EMC Emission		Compliance to EN55022, EN55024 ClassB				
	Harmonic Current		Compliance to EN61000-3-2,-3				
	EMC Immunity		Compliance to EN61000-4-2,3,4,5,6,8,11; EN55024, EN61000-6-2 heavy industry level				
OTHERS	MTBF (MIL-HDBK-217F)		More than 200,000Hrs (25°C, Full load)				
	Dimension (L*W*H)		101.6×63.5×33mm				
	Packing		60PCS/CTN, 15.18KGS, 0.06CBM				
	Cooling method		Cooling by free air convection				
NOTE	 All parameters NOT specially mentioned are measured at 230Vac input, rated load and 25°Cof ambient temperature. Measured at 20MHz of bandwidth by using a 12" twisted pair-wire terminated with a 0.1 uF & 10uF parallel capacitor. 						



■ Mechanical Specification Unit:mm

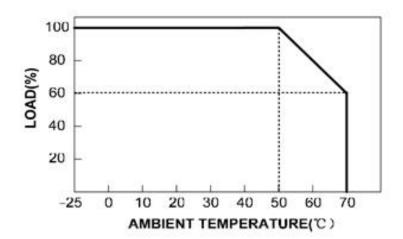


■ Block Diagram





Derating Curve



All products, product specifications and data are subject to change without notice.